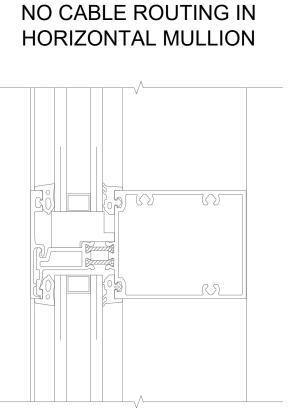
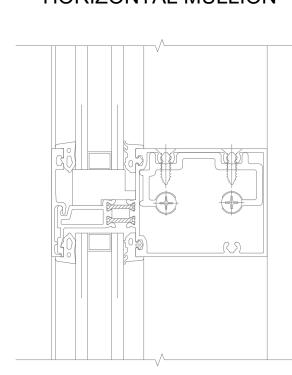


DETAIL 1 HEAD



NO CABLE ROUTING IN HORIZONTAL MULLION

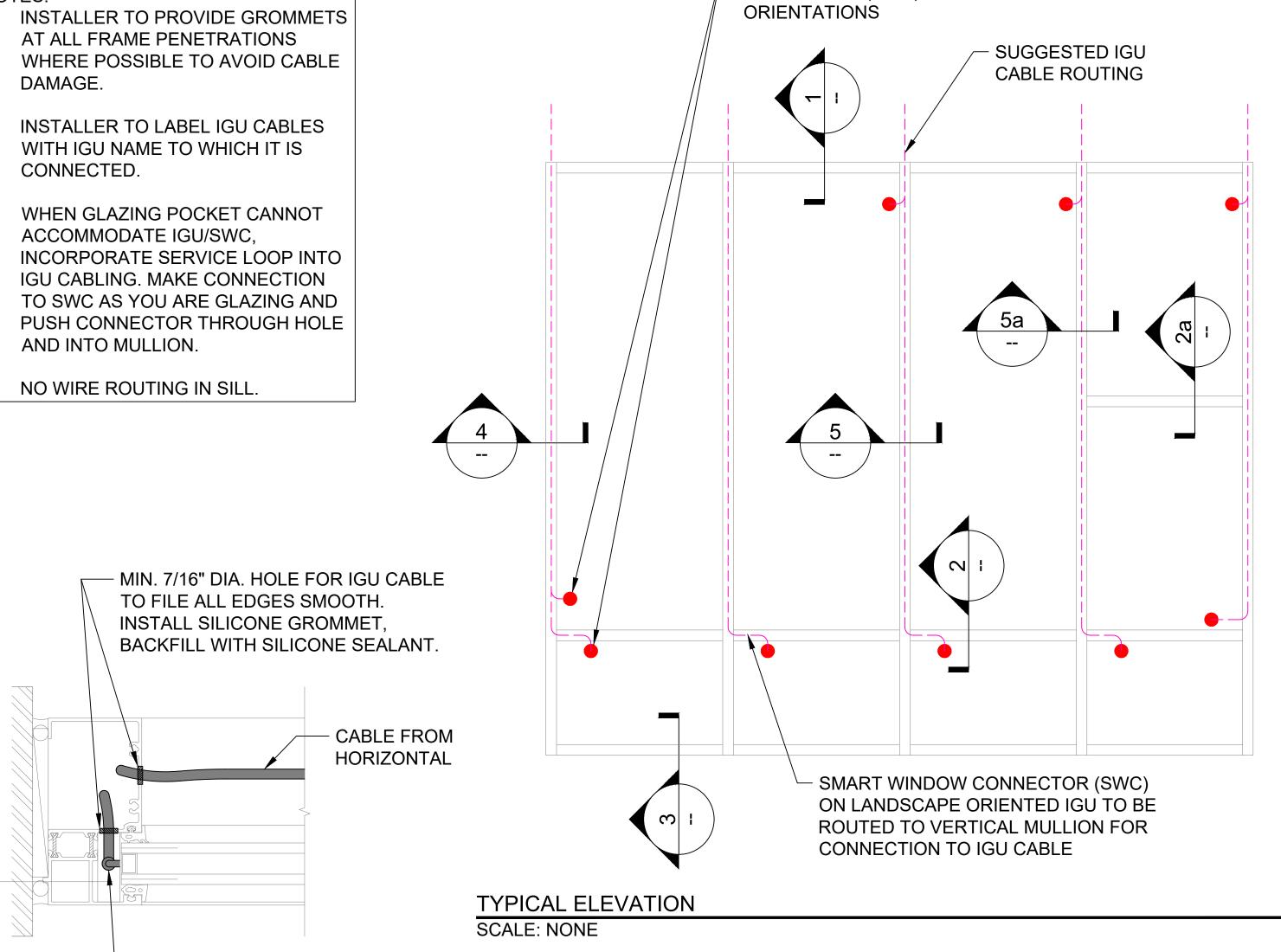


DETAIL 2 HORIZONTAL MULLION DETAIL 2A HORIZONTAL MULLION

WHERE POSSIBLE TO AVOID CABLE DAMAGE. INSTALLER TO LABEL IGU CABLES

WHEN GLAZING POCKET CANNOT ACCOMMODATE IGU/SWC, IGU CABLING. MAKE CONNECTION

> - IGU CABLE CONNECTION TO IGU SWC IN GLAZING POCKET.

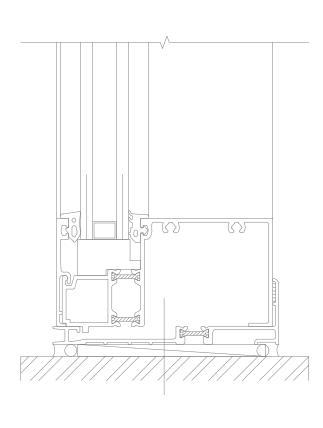


SUGGESTED SMART WINDOW

CONNECTOR (SWC)

DETAIL 4 LEFT JAMB

NO CABLE ROUTING IN SILL



CABLE FROM HORIZONTAL -MIN. 7/16" DIA. HOLE FOR IGU CABLE TO FILE ALL EDGES SMOOTH. INSTALL SILICONE GROMMET, BACKFILL WITH SILICONE SEALANT. IGU CABLE CONNECTION TO IGU SWC IN GLAZING POCKET.

HORIZONTAL -MIN. 7/16" DIA. HOLE FOR IGU CABLE TO FILE ALL EDGES SMOOTH. INSTALL SILICONE GROMMET, BACKFILL WITH SILICONE SEALANT. IGU CABLE CONNECTION TO IGU SWC IN GLAZING POCKET.

CABLE FROM

DETAIL 3

DETAIL 5 VERTICAL MULLION **DETAIL 5A** VERTICAL MULLION

INSTALLATION DETAILS: FOR YWW 45 T OG - WW

VIEW INC. CONFIDENTIAL: THIS DOCUMENT AND THE INFORMATION CONTAINED IN IT ARE CONFIDENTIAL, AND CANNOT BE COPIED OR DISCLOSED IN WHOLE OR IN PART WITHOUT THE EXPRESS WRITTEN CONSENT OF VIEW, INC.®

view

195 SOUTH MILPITAS BLVD.

MILPITAS, CA 95035

www.viewglass.com

v. 408/263.9200

VIEW, INC.®

SCALE: 1:2